



### **Future Ready Key Trends**

CLIMATE

TECHNOLOGY

SOCIETY

RESOURCES


**NET ZERO** 



### **CLIMATE**

Forecast % change in peak rainfall intensity (source Environment Agency 2013)





### Will the Gulf Stream really collapse by 2025?

Clin

< Climate

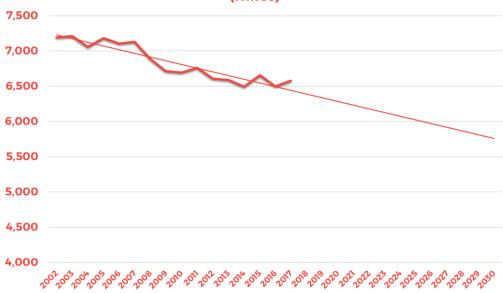






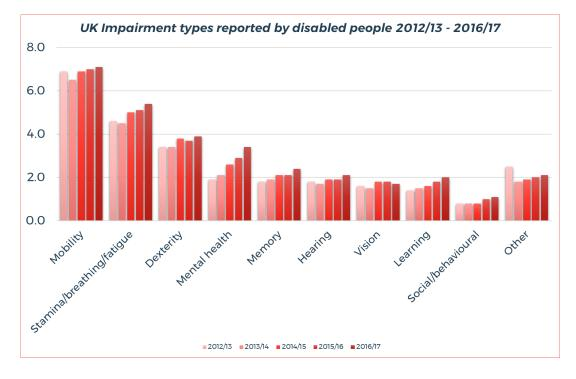
### **SOCIETY**

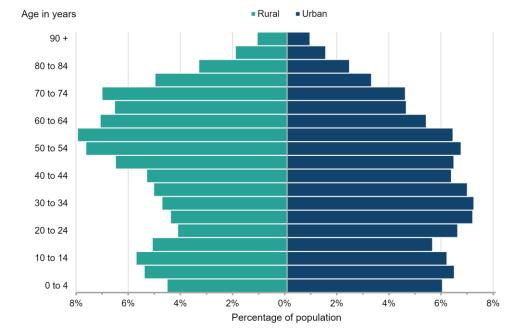
### Total distance travelled per UK person per year (miles)



	Miles per Person per Year (2017)	2002-2017 Absolute Distance Change
Leisure (day trips, sport, entertainment)	910	+3%
Commuting	1309	<b>-7</b> %
Shopping	738	-19%
Escorting others	569	<b>-7</b> %
Business	510	-27%
Visiting friends	1212	-15%
Holiday	559	+13%
Personal business	493	-4%
Education	224	+8%
Other including just walk	56	+32%

N.B. Data not available for Scotland



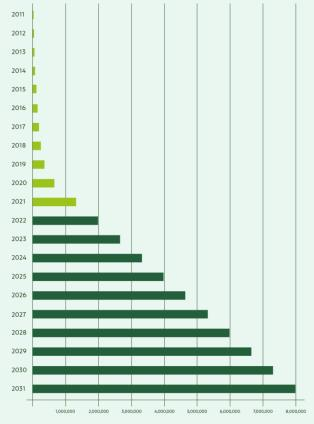




### **TECHNOLOGY**


## UK BEV registration predictions

Based on gov.vk data detailing the cumulative amount of registered battery electric vehicles (BEVs) every year  $\,$ 



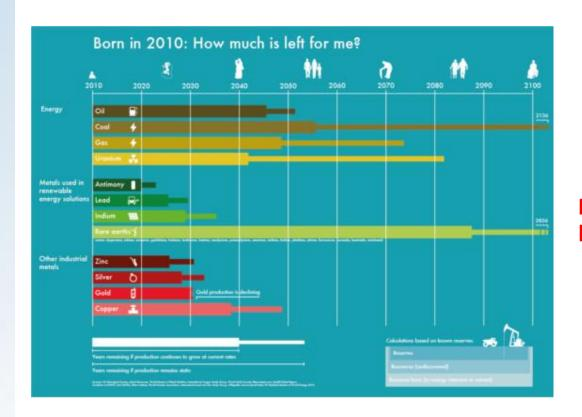


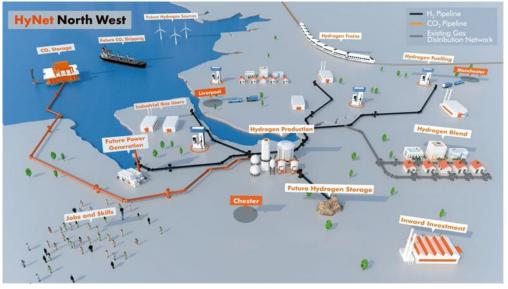






### **RESOURCES**





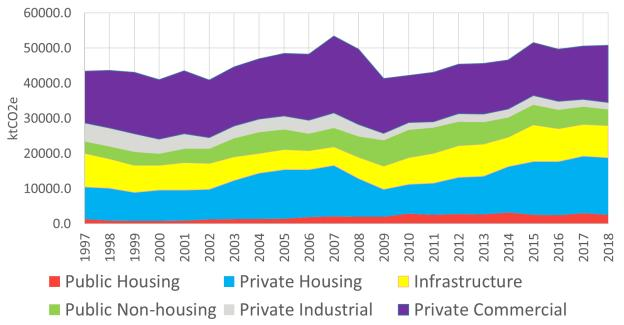
# Making the materials used in highways emits large amounts of greenhouse gases



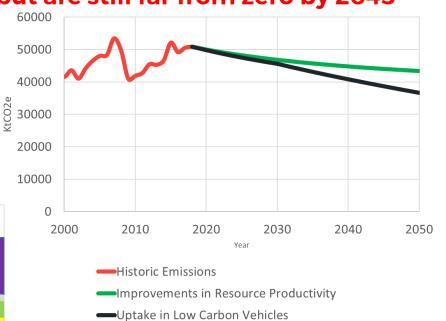


#### **NET ZERO**

## Carbon emissions from UK construction have changed little over the past 20 years



#### In a Business As Usual world, construction carbon emissions reduce, but are still far from zero by 2045





### **APPLICATION - INCEPTION**





### **APPLICATION - RENEWALS**









# Future Ready Highways

- Design for the future, as well as today
- Engineering teams have a key role

